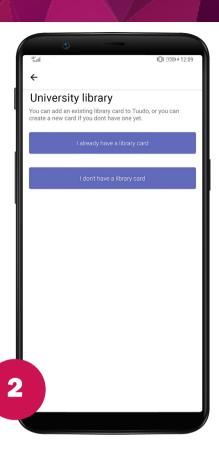


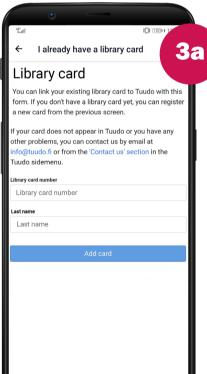
MAIN VIEW

If you already have a library card, it should automatically appear in Tuudo. If you don't have a card, you can create one by tapping the Add card button and by following the instructions.

SELECTION VIEW

After tapping the Add card button, you can either choose to create a new library card or add an existing one to Tuudo if it doesn't appear automatically.



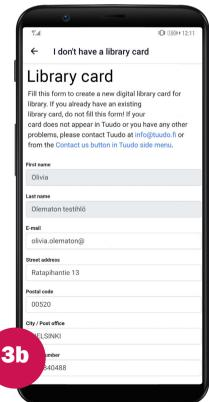


ADDING A CARD

If your card doesn't appear automatically, follow Tuudo's instructions and supply your card number and last name to the form. If you have problems, please contact us: info@tuudo.

CREATING A CARD

Fill in the information needed. Some information may come automatically from your university. Tuudo will tell you when your card has been created.





TUUDO

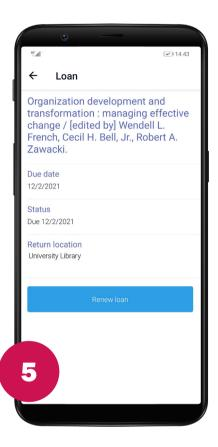


LOANS

After adding / creating a card, you can see your loans, reservations and unpaid fees in Tuudo. You can also loan materials in campus libraries using your Tuudo library bar code.

RENEW A LOAN

If you don't have unpaid fees, you can renew your loans directly in Tuudo. Tap the name of the material loan you want to renew and choose: Renew loan.



Library Eal Library 2357955350 Loans Jazz styles Due 4/3/2021 Reservations Jazz theory and practice READY TO PICKUP Expires 31/3/2021 Helsinki Libraries Self-service times in parenthesis Library 1 Thu 4.2. 9-16 (16-22) Fri 5.2. 10-15 (6-22) Copen chat Library 2 Thu 4.2. 10-15 (9-19)

RESERVATIONS AND OPENING HOURS

You can keep track of your reservations and library's opening hours with Tuudo app. When your reservations are ready for you, Tuudo will send you a notification. By tapping the red location button, you can access the campus map and see all the library office locations.



